

Date: July 2024

Shipping Container Connections

Parts Catalogue





Vertical Container Connections	4
Horizontal Container Connections	5
Structural Connections	7
Boltable Connections	8
Container Footing Connections	9
Container Corners	10
Container Security	10
Container Spacing	10
Container Transport Connections	11
Container lifting	12
Horizontal Container Movement	13
Where are we:	14
Contact us:	14





To Order Call: 0402 566 834 or e-mail sales@twistlocks.com.au






















Vertical Container Connections



Double Ended Twist Lock

Double Twist Locks are used to connect two containers together vertically.

Part Number: CHDTL



Semi-Automatic Twist Lock

Semi-automatic Twist Locks can be pre-loaded and will shut automatically when a container is placed on them. These twist locks are also rated and marked for a 10T lifting capacity.

Part Number: CHSATL



Fully Automatic Twist Lock

Fully Automatic Twist Locks have a fully automatic locking / unlocking function when loading and unloading containers.

Part Number: CHFATL



Transverse Double Ended Twist Lock The transverse double ended twist lock allows the stacking of containers at 90° to each other.

Part Number: CH90DTL







Horizontal Twist Lock Horizontal twist locks are used to connect containers together horizontally.

Part Number: CHHTL



Interconnectors

Interconnectors are used to connect containers together horizontally when a higher load capability is required

Part Number: CHINTB, CHINTT



Twist Lock 2 Way Joiner

Twist lock 2 Way joiners are used to connect two double stacked containers together horizontally where you may not be able to get a Bridge Clamp in place. They are used in conjunction with the CHDTL.

Part Number: CHTL2WJ



Twist Lock 4 Way Joiner

Twist lock 4 Way joiners are used to connect four double stacked containers together horizontally where you cannot get a Bridge Clamp in place. They are used in conjunction with the CHDTL.

Part Number: CHTL4WJ





Structural Container Connections



Weldable Twist Lock Can be welded to any structure to allow shipping container connection.

Part Number: CHWTL



Transverse Weldable Twist Lock Has the locking head 90 degrees compared to the standard Weldable Twist Lock.

Part Number: CHTWTL



Boltable Twist Lock Can be bolted to any structure to allow shipping container connection.

Part Number: CHBTL



Raised Foundation

Can be welded to any structure to allow shipping container connection through a double ended twist lock (CHDTL).

Part Number: CHRF





Boltable Container Connections



Corner Bolt Plates

Allows you to connect anything directly to a shipping container.

Part Number: CHCBP



Side Twist Lock Allows your shipping container to be bolted to a slab or footing without the need to move the shipping container first. Part Number: CHSTL



Boltable Twist Lock Can be bolted to any structure to allow shipping container connection.

Part Number: CHBTL



Pipe Connectors Allows pipe mounted equipment such as CCTV cameras, Wi-fi extenders and aerials to be installed on a shipping container.

Part Number: CHBPPC





To Order Call: 0402 566 834 or e-mail sales@twistlocks.com.au

Container Footing Connections




Side Twist Lock Allows your container to be bolted to a slab or footing without the need to move the container.

Part Number: CHSTL



Boltable Twist Lock Allows your container to be bolted to footing either using embedments or retrofitted anchor bolts.

Part Number: CHBTL



Twist Lock Footing Posts

A cast in post allowing a shipping container to be connected to a concrete footing at a specified height above the ground.

Part Number: CHBTL + CHFP2





Container Corners



To Order Call: 0402 566 834 or e-mail sales@twistlocks.com.au

Corner Casting

Corner Castings are the generic items used to allow connection of shipping containers to other objects.

Part Numbers: CHCCTL, CHCCTR, CHCCBL, CHCCBR

Container Security




Total Container Lock

This lock is the ultimate level of security for your shipping container, it stops anyone from stealing your container even if they have a crane, side loader or hyab. The security of your container is assured once these units are installed.

Part Number: CHTLL

Container Spacing



Container Spacer Allows you to safely create a space between your containers vertically.

Part Number: CHCS1



Container Transport Connections



Truck Twist Lock—Short Handle Designed to be installed in a truck or trailer bed to allow connection of shipping containers.

Part Number: CHTTL-SH



Truck Twist Lock—Long Handle Designed to be installed in a truck or trailer bed with higher than normal side rails or strap rails.

Part Number: CHTTL-LH



Truck Twist Lock—Long Pin Designed to be installed in a truck or trailer bed with raised side rails.



Part Number: CHTTL-LP



Designed to be installed in tilt tray truck beds where the twist lock needs to be lowered while the container is still on the truck.

Part Number: CHTTL-TT





Truck Twist Lock—Tighten

This German style type of truck twist lock is able to be tightened so eliminating any movement between the shipping container and trailer.

Part Number: CHTTL-G

Container lifting



Lifting D-Rings Load rated for lifting purposes. Allows you to top lift using the container corner castings.

Part Number: CHCCD

Tandem Container Lifting





Double Stacked Lifting Twist Lock Load rated for lifting purposes. Allows you to top lift double stacked empty containers.

Part Number: CHSATL

End to End Lifting Interconnector Load rated for lifting purposes. Allows you to lift horizontally joined containers.

Part Number: CHINTT, CHINTB



Horizontal Container Movement



Container Corner Trolley

Allows you to easily move a container on flat surfaces. Connects directly to the bottom corners of your container. Each has a 1 tonne WLL so giving a combined 4 tonne WLL when using one in each corner.

Part Number: CHTR1T



3 Tonne Container Castor Wheel Allows you to easily move a container on flat surfaces. Connects directly to the bottom corners of your container. Each has a 3 tonne WLL so giving a combined 12 tonne WLL when using one in each corner.

Part Number: CHC1-3T



5 Tonne Container Castor Wheel Allows you to easily move a container on flat surfaces. Connects directly to the bottom corners of your container. Each has a 5 tonne WLL so giving a combined 20 tonne WLL when using one in each corner.

Part Number: CHC1-5T



To Order Call: 0402 566 834 or e-mail sales@twistlocks.com.au

Who are we:

We are the largest specialized supplier of shipping container connection devices to the Australian and New Zealand market.

Where are we:

We have four outlets being Sydney, Adelaide, Perth and Auckland but can (and regularly do) deliver anywhere in the world.



Contact us:

We are contactable via phone or e-mail, if we don't know the answer our engineering team will.

Sydney Office

147 Prince Edward Park Rd Woronora NSW 2232 Tel: 0402 566 834 Fax: 02 9542 6072 Email: <u>sales@twistlocks.com.au</u>

Perth Office

93 Orange Valley Road Kalamunda WA 6076 Tel: 0408 882 156 Email: <u>perth@twistlocks.com.au</u>

Adelaide Office

Tel: 0425 276 837 Email: <u>adelaide@twistlocks.com.au</u>

New Zealand Office

11 Tarndale Grove Albany, Auckland 0632 Tel: 021 36 36 10

Email: sales@twistlocks.co.nz







Bulk Buys



We offer discounts when buying in bulk direct from our factory, ask for a quote today.







Hardie Engineering Design and Development T/A Container Twistlocks

> PO Box 1259, Sutherland NSW 1499 ABN 97 218 060 468

Phone: (02) 9542 6072 Mobile: 0402 566 834 E-mail: sales@twistlocks.com.au

Note; although we make every attempt otherwise photos and images in this brochure may vary slightly from actual product provided

